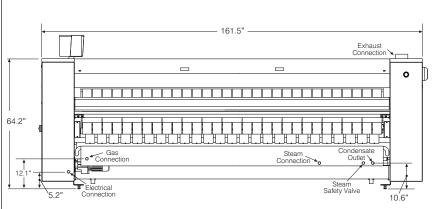
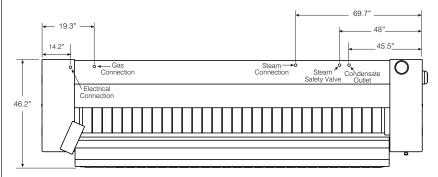
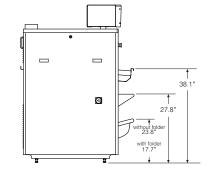
EXPRESS HEATED-ROLL IRONER

PRODUCT SPECS

Cylinder Diameter inch		20.1
Usable Cylinder Width inch		124.6
Evaporation Capability gal/h		
Gas Electric		15.85 13.21
Steam		18.49
Ironing Speed ft/min		4-49
Net Weight Ibs		
Gas/Electric	with folder	3137 3497
Steam	with folder without folder	3379
	with folder	3739
Crated Weight Ibs Gas/Electric		3876
Gas/Liectric	with folder	4290
Steam	without folder	4118
Machine Width in	with folder	4533 161.5
Machine Width inch		46.2
Machine Depth inch		
Machine Height inch		64.2 40.6
Feed Height <i>inch</i>) 40.6 Shipping Dimensions (WxDxH) <i>inch</i>		
without folder	DIIS (WXDXH) IIICI	167.3 x 45.5 x 71.9
with folder		167.3 x 50.6 x 71.9
Motor Power Hp Roller Motor		0.40
Extraction Motor		0.74
Exhaust Diameter inch		5.1 (130)
Exhaust Air Flow cfm		,
Gas Electric/Steam		564 634
Electric Heating kW		00 1
208/60/3		47.32 63
240/60/3		63
Gas Connection inch		3/4 NPT
Gas Heating BTU/h Natural		256,593
Propane		256,934
Gas Consumption	cfm	
Natural		4.69
Propane		12.66
Gas Pressure inch	WC	7
Natural Propane		7 11
Steam Connection inch		1
Steam Condensate Outlet inch		3/4
Steam Heating BTU/h		277,748
Steam Consumption Ibs/h Steam Pressure PSI		317 116
Safety Valve Connection <i>inch</i>		1
Circuit Protection Amps		
	208-240/60/1	10
Electric	208/60/3 240/60/3	200 200
Full Load Amps		
Gas/Steam 2	208-240/60/1	6.1
Electric	208/60/3 240/60/3	137 158
	2-0/00/0	1.50







^{*} Specifications subject to change without notice or obligation. Contact Continental Girbau at (800) 256-1073 for dimensions not shown or for clarification.

